COLLEGE OF SOUTHERN IDAHO BOARD OF TRUSTEES



August 20, 2012

Board of Trustees Executive Session 5:00 p.m. TAYLOR BUILDING – PRESIDENT'S BOARD ROOM

> Board of Trustees Meeting 6:00 p.m. TAYLOR BUILDING SUB - ROOM 248

AGENDA

APPROVAL OF MEETING AGENDA: (A) Chairman Scholes MINUTES – EXECUTIVE SESSION – JULY 16, 2012: (A) Mike Mason MINUTES – BOARD MEETING – JULY 16, 2012: (A) Mike Mason MINUTES – SPECIAL SESSION – AUGUST 6, 2012: (A) Mike Mason MINUTES – EXECUTIVE SESSION – AUGUST 6, 2012: (A) Mike Mason TREASURER'S REPORT: (A) Mike Mason OPEN FORUM HEAD START REPORT: (A) Mike Mason FY13 BUDGET HEARING: (A) Mike Mason PRESIDENT'S REPORT: (I) President Beck COMMUNITY COLLEGE BACCALAUREATE DEGREE PROGRAM: (I) Dr. Mark Sugden OLD BUSINESS NEW BUSINESS THE COLLEGE OF SOUTHERN IDAHO COMMUNITY COLLEGE DISTRICT AUGUST BOARD OF TRUSTEES MEETING AUGUST 20, 2012

CALL TO ORDER: 6:03 p.m. Presiding: Dr. Thad Scholes

Attending: Trustees: Dr. Thad Scholes, Dr. Allan Frost, Donna Brizee, Bob Keegan and Karl Kleinkopf

College Administration: Gerald L. Beck, President John M. Mason, Vice President of Administration Robert Alexander, College Attorney Dr. Jeff Fox, Executive Vice President and Chief Academic Officer Dr. Edit Szanto, Vice President of Student Services and Planning and Development Dr. Mark Sugden, Instructional Dean Terry Patterson, Instructional Dean Dr. Cindy Bond, Instructional Dean Dr. John Miller, Instructional Dean Jeff Harmon, Dean of Finance Scott Scholes, Dean of Student Services Monty Arrossa, Human Resources Director Randy Dill, Physical Plant Director Teri Fattig, Library and Museum Director Doug Maughan, Public Relations Director Debra Wilson, Executive Director of the College of Southern Idaho Foundation Kathy Deahl, Administrative Assistant to the President

CSI Employees: Curtis Eaton and Michele McFarlane

Visitors: Jeremy Bridges

Faculty Representatives: Ron Cresswell and Kim Madsen

PACE Representatives: Merry Olson

Times News: Julie Wootton

The agenda was amended to include the discussion of a penalty assessed by the Idaho State Department of Health and Welfare to Trans IV. The amended agenda was approved on MOTION by Donna Brizee. Affirmative vote was unanimous. <u>CSI Trustees</u> <u>August 20, 2012</u> <u>Page 2</u>

MINUTES OF THE REGULAR AND EXECUTIVE SESSION OF JULY 16, 2012 AND THE SPECIAL AND EXECUTIVE SESSION OF AUGUST 6, 2012 WERE APPROVED AS WRITTEN on MOTION by Karl Kleinkopf. Affirmative vote was unanimous.

TREASURER'S REPORT: The Treasurer's report was accepted on MOTION by Donna Brizee. Affirmative vote was unanimous.

There were no speakers for Open Forum.

Board Agenda Items:

 The Board approved the Head Start/Early Head Start operational report and fiscal report on MOTION by Bob Keegan. Affirmative vote was unanimous.

2. The Board approved the fiscal year 2013 budget as presented on MOTION by Dr. Allan Frost. Affirmative vote was unanimous.

3. The Board approved the payment of a penalty in the amount of \$68,863.59 that was assessed to Trans IV by the Idaho State Department of Health and Welfare for improper background check on bus drivers in 2010 on MOTION by Bob Keegan. Affirmative vote was unanimous.

The penalty will be paid from the Trans IV fund balance account.

4. President Beck noted that Dr. John Miller was recognized for his state wide work in dual credit by the Idaho Association of School Administrators. The College of Southern Idaho is a leader in dual credit in Idaho due to Dr. Miller's efforts. The Board thanked Dr. Miller for his work.

5. The President reported upon his activities for the month.

6. The Board heard a presentation by Dr. Mark Sugden concerning community college baccalaureate degree programs during dinner. Dr. Sugden reviewed accreditation issues as well as the impact of on line classes in this area. CSI Trustees August 20, 2012 Page 3

ADJOURNMENT was declared at 7:25 p.m.

John M. Mason,

Secretary Treasurer

Approved: September 17, 2012

Hadfelo Chairman

General Fund YTD	Board	nalana ny vany na manana amin'ny kaodim-paositra dia kaodim-paositra dia mandra dia kaodim-paositra dia kaomini	name data dia kaominina dia kaominin'i Constant de Carta	YH	CAR: 1213				
		and Expenses	Acct Month:						
Wednesday, August 15, 2012	Last Year	This Year	Budget Re	maining Budget	Rem Bud%				
Revenue									
Tuition & Fees	\$157,156.35	\$142,467.55	\$0.00	(\$142,467.55)	0.009				
State Funds	(\$10,684,758.02)	(\$453,232.34)	\$0.00	\$453,232.34	0.009				
County	\$137,772.13	\$143,833.69	\$0.00	(\$143,833.69)	0.00%				
Grant Management Fees	(\$1,000.00)	(\$1,000.00)	\$0.00	\$1,000.00	0.00%				
Other	(\$47,431.01)	(\$92,529.59)	\$0.00	\$92,529.59	0.00%				
Departmental Revenues	(\$136,317.50)	(\$126,448.10)	\$0.00	\$126,448.10	0.009				
Total Revenue	(\$10,574,578.05)	(\$386,908.79)	\$0.00	\$386,908.79	0.00%				
Expenditures									
Personnel									
Salaries	\$1,356,510.03	\$1,420,496.37	\$0.00	(\$1,420,496.37)	0.009				
Variable Fringe	\$282,903.82	\$293,310.94	\$0.00	(\$293,310.94)	0.009				
./ Health Insurance	\$265,622.35	\$284,850.14	\$0.00	(\$284,850.14)	0.009				
Total Personnel	\$1,905,036.20	\$1,998,657.45	\$0.00	(\$1,998,657.45)	0.00%				
Expense Catagories									
Services	\$187,748.15	\$172,763.04	\$2,800.00	(\$169,963.04)	-6070.119				
Supplies	\$62,191.88	\$44,968.27	\$10,376.22	(\$34,592.05)	-333.38%				
Other	\$53,690.03	\$42,983.00	\$0.00	(\$42,983.00)	0.009				
Capital	\$35,725.10	\$44,415.89	\$40,098.74	(\$4,317.15)	-10.779				
Institutional Support	\$91,064.23	\$96,220.27	\$0.00	(\$96,220.27)	0.00%				
Total Expense Catagories	\$430,419.39	\$401,350.47	\$53,274.96	(\$348,075.51)	-653.36%				
Total Expenditures	\$2,335,455.59	\$2,400,007.92	\$53,274.96	(\$2,346,732.96)	-4404.95%				
Rev/Expense Total	(\$8,239,122.46)	\$2,013,099.13	\$53,274.96	(\$1,959,824.17)					

•

 \bigcirc

•

,

•



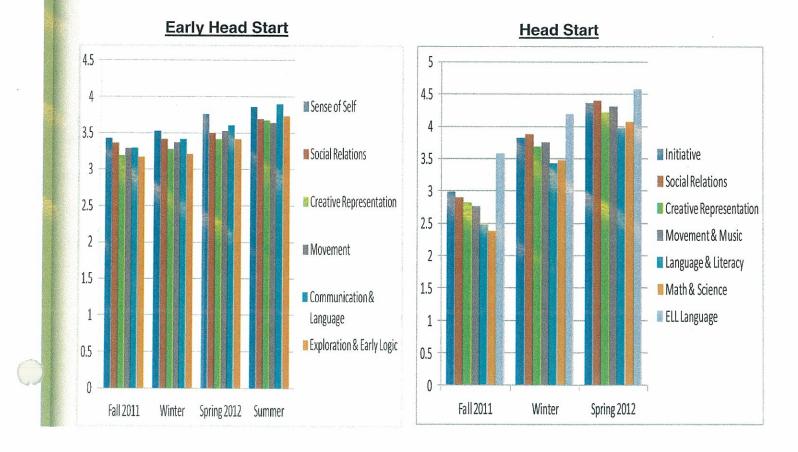


COLLEGE OF SOUTHERN IDAHO HEAD START/EARLY HEAD START



Ongoing Child Assessment

- The Child Observation Record (COR) is our program's ongoing assessment developed from the High/Scope Curriculum, completed three times per year for Head Start and four times a year for Early Head Start.
- Staff and parents take and score anecdotes on the children. The anecdotes are scored from a level 0 to a level 5, with 0 being a lower skill level and increasing to more advanced skill levels.
- For Head Start, the COR is made up of 32 items in 7 categories. For Early Head Start there are 28 items divided into 6 categories.
- Head Start outcomes are tracked three times a year and Early Head Start outcomes four times a year as it is a year-round program.
- Child goals are developed with parents at the beginning of enrollment and are supported both at home and in class or socializations. The progress of goals are tracked and refined using the COR.
- Overall Head Start's (below right) largest gains were in making choices and plans, initiating play, and resolving interpersonal conflict. Early Head Start's largest gains were in pretending, communicating interest nonverbally, and participating in give-and-take communication.



Comparison Summary for Head Start /Early Head Start Data

College of Southern Idaho Head Start/ Early Head Start Monthly Program Summary For July 2012

Enrollment	
Early Head Start	80
Total	80 *

* Early Head Start services are provided year round including the summer months. Head Start services are suspended for the summer months and will resume again in August.

Program Options

Part-day/ Part-year, Double Sessions, School District, Pre-K, Early Head Start.

96%
128
0

Education

The program is getting ready for services to start in the fall by having pre-service training for both Head Start and Early Head Start staff the week of August 13th. Training topics will include I am Moving I am Learning and adult and child nutrition. The first day of Head Start classes for all centers will be September 4th. Each center will also host "Dinner and a Screening" that week. This allows parents to come visit the center, meet center staff, and complete some of screeners that are required to be completed in the first 45 days of program service. Early Head Start will host an additional orientation for its Play and Learning Socialization, or PALS group, the week of August 20th and 27th.

Parent Involvement

Recruitment of children and families for the upcoming school year is in full swing. Home visits with families begin the week of August 20th. Parents can learn more about their child's center and the program by participating in class room activeties, riding as a bus monitor, participating in policy council and parent committees, as well as in-kind activities. Parents are an integral part of the program and are their child's first teacher and shape the success of the program through early childhood education and parent development.

Early Head Start

As of July 31st, 23 EHS children transitioned into HS program wide. All of those slots were filled and EHS is currently fully enrolled. EHS is welcoming three new staff to start the program year.

Documents for Board Review/ Approval:

Financial Reports

HEAD START ACCOUNT #22						ANCIAL REPOR					(ONTH: JULY 2
lanuary 1, 20. lo December 31, 2012	<u></u>		<u> </u>	OLLEGE OF SO	<u>U)</u> /*-	<u>N IDAHO HEA</u>	D ST	ART			\subseteq	
CATEGORY	_	TOTAL	T	TOTAL THIS	C	ASH OUTLAY				BALANCE	PROJ	ACTUAL
		APPROVED		MONTH	TO DATE			BALANCE		OF BUDGET	%	%
	<u> </u>			·								
SALARIES	\$	2,493,476.00	_	195,426.51	\$	1,408,851.02	\$	1,084,624.98	\$	1,084,624.98	58.0%	56.5%
BENEFITS	\$	1,406,973.00	\$	116,028.98	\$	789,667.00	\$	617,306.00	_	617,306.00		56.1%
OUT OF AREA TRAVEL	\$				\$		\$		\$	-	0.0%	0.0%
EQUIPMENT	\$	-			\$		\$		\$		0.0%	0.0%
SUPPLIES								····	+		0.078	0.070
OFFICE CONSUMABLES	\$	21,925.00	\$	236.12	\$	7,851.00	\$	14,074.00	\$	14,074.00	58.0%	25.90/
CLASSROOM SUPPLIES	\$	24,188.00	\$	2,259.15	\$	16,747.73	\$	7,440.27	\$	7,440.27		35.8%
CENTER SUPPLIES	\$	21,950.00	\$	-	\$	5,236.53	\$	16,713.47	\$	16,713.47	58.0%	69.2%
TRAINING SUPPLIES	\$	7,150.00	\$	1,063.42	\$	3,580.58	\$	3,569.42		·	58.0%	23.9%
FOOD	\$	7,400.00	\$	158.37	\$	1,688.47	\$	5,711.53	\$ \$	3,569.42	58.0%	50.1%
CONTRACTUAL			†		-	1,000.47	\$		<u>\$</u>	5,711.53	58.0%	22.8%
OTHER	+											
CONTRACTS	\$	13,590.00	\$		\$	4,027.50	\$	0.562.50	0			
MEDICAL	\$	10,200.00	\$		\$	2,541.39	\$	9,562.50 7,658.61		9,562.50	58.0%	29.6%
DENTAL	\$	13,600.00	\$		\$	599.00	\$		\$	7,658.61	58.0%	24.9%
CHILD TRAVEL	\$	116,300.00	\$	4,664.15	\$	61,664.95		13,001.00	\$	13,001.00	58.0%	4.4%
EMPLOYEE TRAVEL	\$	37,000.00	Ψ	1,510.89	\$	18,936.45	\$ \$	54,635.05	\$	54,635.05	58.0%	53.0%
CAREER DEVELOP	\$	2,000.00	\$	64.72	ф \$	376.73		18,063.55	\$	18,063.55	58.0%	51.2%
PARENT TRAINING	\$	20,490.00	\$	04.72	ۍ \$		\$	1,623.27	\$	1,623.27	58.0%	18.8%
SPACE	\$	77,224.00	\$	6.022.95	· · · · · · · · · · · · · · · · · · ·	2,676.54	\$	17,813.46	\$	17,813.46	58.0%	13.1%
UTILITIES	\$	54,600.00	\$	6,033.85	\$	51,629.93	\$	25,594.07	\$	25,594.07	58.0%	66.9%
TELEPHONE	\$	31,450.00	\$	2,727.15	\$	29,825.24	\$	24,774.76	\$	24,774.76	58.0%	54.6%
OTHER	\$	50,887.00	_⊅ \$	2,583.64	\$	21,874.87	\$	9,575.13	\$	9,575.13	58.0%	69.6%
TOTAL DIRECT COSTS	\$			4,846.73	\$	50,683.82	\$	203.18	\$	203.18	58.0%	99.6%
	-0 	4,410,403.00	\$	337,603.68	\$	2,478,458.75	\$	1,931,944.25	\$	1,931,944.25	58.0%	40.0%
ADMIN COSTS	\$	282 271 00	<u>م</u>			100.000.10						
GRAND TOTAL		282,271.00	\$	-	\$	120,988.19		161,282.81	\$	161,282.81	50.0%	42.9%
	\$	4,692,674.00	\$	337,603.68	\$	2,599,446.94	\$	2,093,227.06	\$	2,093,227.06	58.0%	55.4%
N KIND NEEDED	\$	1,114,705.00										
N KIND GENERATED	\$		500/	of Total Need	1							
	· .		39%		ea							
N KIND (SHORT)/LONG	\$	(452,732.59)										
PROCUREMENT CARD												
EXPENSE	\$	5,299.48	2% c	of Total Expens	e. C	etailed report of	PCA	RD charges avail	able	upon request.		
JSDA		Food		Non-Food	•	_					USDA	Expense
otals	\$		\$	44.00		Repair/Maint	<u> </u>	otal for Month 44.00	_	ear-To-Date	¢ 175 079 701	Balance

HEADS T ACCOUNT #20 January 1, 2012 - December 31, 2012

MONTHLY NCIAL REPORT COLLEGE OF SOUTHERN IDAHO HEADSTART

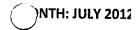
ULY 2012

	TOT	AL	TOTAL THIS		CA	SH OUTLAY			PROJECTED	ACTUAL
CATEGORY	APPROVED		MO	MONTH		DATE	BA	LANCE	%	%
										<u> </u>
6c. OUT OF AREA TRAVEL	· \$	23,290.00	\$	3,967.55	. \$	5,329.42	\$	17,960.58	58.0%	22.9%
6e. SUPPLIES										
Training Supplies	\$	16,801.00	\$	309.65	\$	15,340.25	\$	1,460.75	58.0%	91.3%
6g. OTHER										
Contracts	\$	-								<u>-</u> -
Career Development	\$	10,220.00	\$		\$	9,228.14	\$	991.86	58.0%	90.3%
TOTAL DIRECT COSTS	\$	50,311.00	\$	4,277.20	\$	29,897.81	\$	20,413.19	58.0%	59.4%
ADMIN COSTS	\$	3,021.00	\$		\$	753.73	\$	2,267.27	50.0%	24.9%
GRAND TOTAL	\$	53,332.00	\$	4,277.20	\$	30,651.54	\$	22,680.46	56.0%	57.5%
IN KIND NEEDED	\$	11,275.00								
IN KIND GENERATED	\$	11,275.00			_		· · · · ·			
IN KIND (SHORT)/LONG	\$									<u></u>

EARLY HEAD START

January 1, 26 December 31, 2012


MONTHLY FANCIAL REPORT COLLEGE OF SOUTHER ADAHO EARLY HEAD START



								ICAU STAN				-
CATE CODY		TOTAL	T	OTAL THIS	CA	SH OUTLAY	·			BALANCE	PROJ	ACTUAL
CATEGORY		APPROVED		MONTH		TO DATE		BALANCE	(OF BUDGET	%	%
SALARIES	¢	514 201 00		44.001.40	<u> </u>		_					
BENEFITS	\$	514,291.00		44,301.42	\$	273,597.34	-			240,693.66	58.0%	53.2%
OUT OF AREA TRAVEL	\$	229,464.00	\$	22,735.22	\$	137,892.49		91,571.51	\$	91,571.51	58.0%	60.1%
EQUIPMENT		0.6.500.00			\$	86.72		· · ·				
SUPPLIES	\$	36,592.00	\$		\$	-	\$	36,592.00	\$	36,592.00	58.0%	0.0%
OFFICE CONSUMABLES		4.000.00						· · · · · · · · · · · · · · · · · · ·				
CENTER SUPPLIES	\$	4,200.00	\$	73.26	\$	793.30	1 <u> </u>	3,406.70	-	3,406.70	58.0%	18.9%
CLASSROOM SUPPLIES	\$	8,830.00		568.50	\$	3,133.91	\$	5,696.09	<u> </u>	5,696.09	58.0%	35.5%
TRAINING SUPPLIES	\$	23,500.00	<u> </u>	453.10	\$	1,588.20		21,911.80	1	21,911.80	58.0%	6.8%
FOOD	\$	9,825.00	\$	202.56	\$		\$	8,154.69	_	8,154.69	58.0%	17.0%
CONTRACTUAL	\$	4,400.00	\$	38.12	\$	249.26	\$	4,150.74	\$	4,150.74	58.0%	5.7%
OTHER							<u> </u>					
CONTRACTS		((0 10 00	<u> </u>		<u> </u>							
MEDICAL	\$	66,240.00	\$	-	\$	32,683.30	\$	33,556.70	\$	33,556.70	58.0%	49.3%
DENTAL	\$	16,200.00		-	\$	2,705.74	\$	13,494.26	\$	13,494.26	58.0%	16.7%
CHILD TRAVEL	\$	12,000.00	\$	-	\$	84.40	\$	11,915.60	\$	11,915.60	58.0%	0.7%
EMPLOYEE TRAVEL	\$	-					[
CAREER DEVELOP	\$	23,000.00	\$	380.60	· ·	3,587.72	\$	19,412.28	\$	19,412.28	58.0%	15.6%
PARENT TRAINING	\$	500.00	\$		\$	569.88	\$	(69.88)	\$	(69.88)	58.0%	114.0%
FACILITIES/CONST.	\$	2,924.00		-	\$	337.74	\$	2,586.26	\$	2,586.26	58.0%	11.6%
UTILITIES	\$	31,528.00	\$	1,535.82	\$	76,997.71	\$	(45,469.71)	\$	(45,469.71)	58.0%	244.2%
TELEPHONE	\$	8,400.00	\$	520.87	\$	4,030.87	\$	4,369.13	\$	4,369.13	58.0%	48.0%
OTHER	\$	4,400.00	\$	317.53	\$	2,782.42	\$	1,617.58	\$	1,617.58	58.0%	63.2%
	\$	12,000.00	\$		\$	4,622.25	\$	7,377.75	\$	7,377.75	58.0%	38.5%
TOTAL DIRECT COSTS	\$	1,008,294.00	\$	71,351.40	\$	547,413.56	\$	460,967.16	\$	460,967.16	58.0%	54.3%
ADMIN COSTS	\$	85,711.00	\$		\$	26,685.70	\$	59,025.30		50.005.00	50.004	
GRAND TOTAL	\$	1,094,005.00	\$	71,351.40	\$	574,099.26	\$ \$		<u>\$</u> \$	59,025.30 483,313.74	50.0% 57.6%	<u>31.1%</u> 52.5%
							<u> </u>		Ψ		57.070	52.5%
IN KIND NEEDED	\$	273,501.25										
IN KIND GENERATED	\$	314,206.13										
IN KIND (SHORT)/LONG	\$	40,704.88				·						···

EARLY AD START T/TA January 1, 2012 - December 31, 2012

COLLEGE SOUTHERN IDAHO EARLY HEAD START



TRAINING AND TECHNICAL ASSISTANCE

	TOT	`AL	TOT	AL THIS	<u>C</u> +					
CATEGORY		ROVED				SH OUTLAY			PROJECTED	ACTUAL
		KUVED	MO	NTH	то	DATE	BA	LANCE	%	%
6c. OUT OF AREA TRAVEL	\$	16,159.00	\$	1,940.22	\$	8,628.53	\$	7,530.47	58.0%	53.4%
6e. SUPPLIES										
Training Supplies	\$	500.00	\$		\$	253.27	\$	246.73	58.0%	50.7%
6g. OTHER							<u> </u>			
Contracts	\$						<u> </u>			
Career Development	\$	5,775.00	\$	1,440.00	\$	8,877.57	\$	(3,102.57)	58.0%	153.7%
TOTAL DIRECT COSTS	\$	22,434.00	\$	3,380.22	\$	17,759.37	\$	4,674.63	58.0%	79.2%
ADMIN COSTS		1,767.00			\$	1,023.23	\$	743.77	50.0%	
GRAND TOTAL	\$	24,201.00	\$	3,380.22	\$	18,782.60	\$	5,418.40	56.0%	57.9% 77.6%
IN KIND NEEDED	\$	3,246.00								·
IN KIND GENERATED	\$	3,246.00								
IN KIND (SHORT)/LONG	\$									